
How to print & make your own passport








- 1. Print A4 sheets double sided.
- 2. Cut along the line where indicated 🛰
- 3. Order each half page according to page number (bottom left)
 - 4. Staple pages together at half way point.
 - 5. Fold pages in half... now you're ready!

Grab your things and get out there!





Pro tips for getting around:

Take advantage of free city buses until the end of July 2020! Thanks to our friends at Horizons Regional Council.

Hunt out the nearest bus route using the Go Horizons app.



Challenge your family to complete the Passport by bike!

Walking, cycling, and bus routes can be found at the Palmerston North i-SITE.

Loved the Parks Edition?

Try out our Awa Edition for more adventures.

Check out places along Te Awa o Manawatū that are of value to our local lwi Rangitāne o Manawatū.

Download and print out the Uru Tākaro Papaioea/Passport to Play Palmy Kōrero a Awa Edition online at:



pncc.govt.nz/passporttopalmy







Found all 10 posts?

Ka mau te wehi, Well done!

Share your experiences with us by using #palmyproud on social media, and encourage other little adventurers to start their expedition in Te Papaioea.

Got ideas for another passport? We want you!

Placemaking Palmerston North can support you to create the next edition of the Passport to Play for your suburb, neighbourhood, or community.

Find us below and let us know!



pncc.govt.nz/passporttopalmy



Kia ora

Get outside and have a WILD TIME!

We live in a stunning area of the world with lots of adventures just on our doorstep.

Your Mission

Become an explorer in your home town.

We've placed bright orange posts in some of our favourite parks around Palmy.

Find all 10 posts and make a pencil rubbing in this passport when you do.

We've also included a list of free and fun things to do at each park.

What you will need

Passport • Pencil • Playful attitude

Grab your things and get out there!





today?

* MAKE SOME ART OUT OF LEAVES *

Draw a tuna/eel on the ground

* SHOOT A POITÜKOHU/BASKETBALL HOOP CLIMB AS HIGH AS YOU CAN * PLAY CATCH * FIND THE #PALMYPROUD * DANCE IN THE RAIN *

Milverton Park

How fast did you climb across the big log?






COLLECT DIFFERENT LEAVES * SPELL TE PAPAIOEA IN LEAVES *

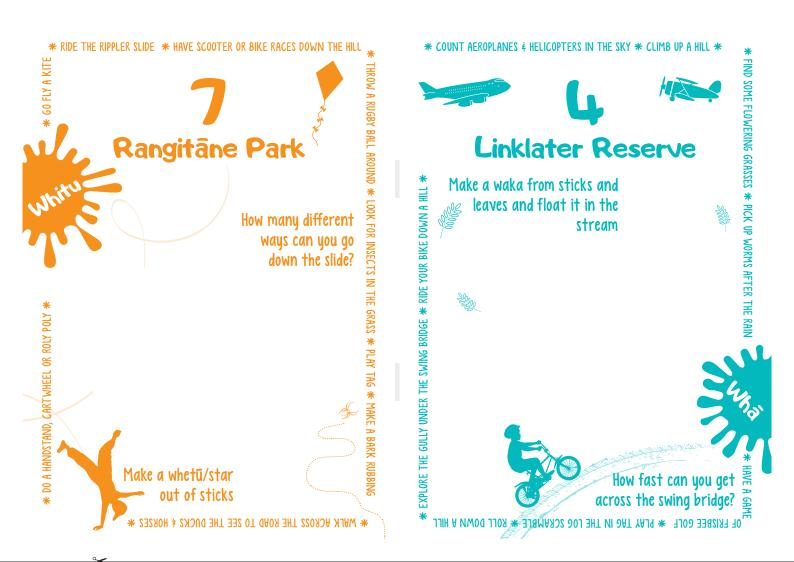
How many birds can

* KNN ON THE MOUSE WHEEL * SWING AS HIGH AS YOU CAN *

* KEED JONK EJES PEELED FOR BLACKBERRY BRAMBLES











More FREE fun

The **Palmy Dirty 30** is 30 fun, FREE things to do in the great outdoors.

Can you tick off all 30 while getting your passport stamps?

1	2	3	4	5
Watch the sunrise or sunset	Have a leaf fight	Go on a wet an windy walk	Spot a long white cloud	Camp out overnight
6	7	8	9	10
Dig something up	Collect some special seeds	Throw a gumboot as far as you can	Spell a word wih natural things	Build a sand or mud castle
II	12	13	Н	15
Draw your own treasure map	Tramp a track you've never tramped	Go fly a kite	Jump in every Puddle that You see	Create a work of wild art
16	17	18	19	20
Hunt for beautiful bugs	Kick a BIG pile of leaves	Stargaze and enjoy a hot drink outside	Make a mud face on a tree	Toast a marshmallow on a fire
21	22	23	24	25
Take a walk with a torch	Close your eyes \$ listen to the wind	Bike through a muddy puddle	Write your name in the frost	Catch something in a net
26	27	28	29	30
Throw ¢ catch an egg	Find some funny fungi	Look up and watch the birds	Sing in the rain	Build a fort

palmydirty30.weebly.com



Note to Grown-Ups

We love children, so we recommend that all these activities are supervised by an adult.

We trust that you will make your own judgement about what is safe and suitable for the ability of your child. Just remember to stand back, keep smiling and get stuck in if you dare!

Check us out **online** if you'd like further ideas or information.



pncc.govt.nz/PassportToPalmy

Use **#palmyproud** on social media to share your wild experiences.

Check out other Palmy parks here: pncc.govt.nz/parks



