
How to print & make your own passport








- 1. Print A4 sheets double sided.
- 2. Cut along the line where indicated 🛰
- 3. Order each half page according to page number (bottom left)
 - 4. Staple pages together at half way point.
 - 5. Fold pages in half... now you're ready!

Grab your things and get out there!







The Multicultural Edition of the Passport to Play is brought to you by these awesome folks!



Global Parents Support are a passionate group of volunteers dedicated to bringing families new and exciting ethnic experiences from across the world.





The Palmerinhos Brazilian Heritage Group encourages children and adults to learn about the Brazilian culture and language.





The Palmy Global Ambassador Programme is a way for young people to develop international knowledge while supporting Palmy's international partnerships.



The Manawatu Multicultural Council offers free services to support and empower our awesome multicultural communities.

mmcnz.org.nz

f@Manawatu Multicultural Council Palmerston North



The Welcoming Communities programme brings together Council and the community to create an inclusive city where everyone feels at home.



Entry Form Details

Please complete the form below to be in the draw to win prizes including our BIG end of Spring prize draw. Return your completed passport to your local library by 18 October 2020.

Name:					
Address:					
	Postcode:				
Email:					
Phone:					
	not want to receive information from Welcoming Communities				





Got all 10 stamps?

Ka mau te wehi! Well done!

All you have to do is hand in your completed passport to your local library.

Prizes!

All completed passports will receive a certificate.

There will be a **BIG prize draw** at the end of the Spring where one lucky explorer will take home a Global Parents activity prize pack worth \$200.

Fill in your details on the next page, return your completed passport to your local library by 18 October 2020 and you'll be in to win.

> Check online for full terms and conditions. You've got to be in it to win it!



pncc.govt.nz/PassportToPalmy

Kia ora



We live in a stunning area of the world with lots of adventures just on our doorstep.

Your Mission

Become a global explorer in your home town this spring.

We've placed bright purple posts in a few places in Palmy with a multicultural connection.

> Find all 10 and 'stamp' this passport when you do. Hand it in at your local library to be in to WIN.

We've also included a list of free, fun things to do at each spot too!



Passport · Pencil · Playful attitude

Grab your things and get out there!







Celaeno Park



DID YOU KNOW SCANDINAVIANS LOVE SALTED LIQUORICE?

LONDON IN 1870?

*



Did you know that the Celaeno was a ship that brought Scandanavian settlers to NZ? Celaeno is another name for Hiwa-ite-Rangi, the youngest star in Matariki.









Play the World Game in the tamariki area


Kefugees in 1979? * what year did the Polish Children arrive in




* HOM WUNL biecez of Kubbizh Can loo find in 2 minutez; * Hom Ev









WHAT COLOUR REPRESENTS HAPPINESS AND FORTUNE IN THE CHINESE

BALL AS FAR AS YOU CAN * BIKE UP THE MINI MOUNTAIN BIKE TRACK ON THE HILL

Missoula Reserve

Did you know that Missoula is our American Sister City? Host a family picnic with your favourite American food!



CAN YOU SEE ON THE HILLS?







DID YOU KNOW THAT TREE DAY IS CELEBRATED EVERY YEAR IN BRAZIL



Can you find the tree that Brazillian kids planted for Dia da Árvore (Brazil Tree Day)?





BRING A SOCCER BALL AND TRY TO DO KICK-UPS



* WAKE YOUR OWN BIG 'M' WITH THINGS FOUND IN THE PARK



ore FREE fun

The Palmy Dirty 30 is 30 fun, FREE things to do in the great outdoors this Spring.

Can you tick off all 30 while getting your passport stamps?

	******		Jam. Parecher.	
I .	2	3	Ч	5
Collect some natural treasures	Find a tree to climb ¢ see how high you can go	Make and fly a kite	Ride down a really big hill	Collect a rainbow of natural things
6	7	8	9	10
Orienteer around the Esplanade	Make a daisy chain	Go fruit picking	Slide down a slide in the rain	Stop & smell the flowers
1	12	В	14	15
Create a work of rock art	Brew a stinky magic potion	Balance along a log	Skim a stone	Build a sandcastle with a moat
16	17	18	19	20
Blow on a dandelion ¢ make a wish	Tell stories around a campfire	Play pooh sticks from a bridge	Build a fort	Plant something \$ Watch it grow
21	22	23	24	25
Sleep out under the stars	Learn to spot some native plants ∉ animals	Bike over a ramp	Play sky spy	Hit a target using mud ∉ a spoon
26	27	28	29	30
Make a sand angel	Follow an animal or its tracks	Dance in the rain	Hold a scary bug in your hand	Play in the moonlight

Note to Grown-Ups

We love children, so we recommend that all these activities are supervised by an adult.

We trust that you will make your own judgement about what is safe and suitable for the ability of your child. Just remember to stand back, keep smiling and get stuck in if you dare!

Check us out online and on Facebook, if you'd like further ideas or information.



pncc.govt.nz/PassportToPalmy

Use #playpalmy on social media to share your wild experiences.

Keep your eyes peeled at the next Festival of **Cultures for the Global Passport!**

For more family-friendly cultural activities, check out facebook.com/pncityofcultures

Other links

palmydirty30.weebly.com pncc.govt.nz/parks





